ISSN (P) : 2589-9120 / (O) : 2589-9139 PubMed-National Library of Medicine - ID: 101773527

International Journal of Medical Science and Applied Research (IJMSAR) Available Online at: https://www.ijmsar.com

Volume – 6, Issue – 3, June – 2023, Page No. : 38 – 46

Efficacy of Levobupivacaine Vs. Levobupivacaine with Fentanyl for Cesarean Section: An Interventional Study

¹Dr. Pasupuleti Vinusha

¹Postgraduate, Dept. of Anaesthesia, NRI Institute of Medical Sciences, Chinakakani, Andhra Pradesh, India

Citation of this Article: Dr. Pasupuleti Vinusha, "Efficacy of Levobupivacaine Vs. Levobupivacaine with Fentanyl for Cesarean Section: An Interventional Study." IJMSAR – June – 2023, Vol. – 6, Issue - 3, Page No. 38-46.

Copyright: © 2023, Dr. Pasupuleti Vinusha, et al. This is an open access journal and article distributed under the terms of the creative commons attribution noncommercial License. This allows others to remix, tweak, and build upon the work non commercially, as long as appropriate credit is given and the new creations are licensed under the identical terms.

Corresponding Author: Dr. Pasupuleti Vinusha, Postgraduate, Dept. of Anaesthesia, NRI Institute of Medical Sciences, Chinakakani, Andhra Pradesh, India

Type of Publication: Original Research Article

Conflicts of Interest: Nil

ABSTRACT

Background

Spinal anaesthesia is a commonest technique used for lower abdominal surgeries, especially cesarean section. Levobupivacaine is a pure S (-) enantiomer of bupivacaine and a long-acting local anaesthetic that belongs to amide group, which produces a differential neuraxial block. Fentanyl is an opioid with rapid onset of action. It has a strong plasma protein binding capacity and potentiates afferent sensory blockade, thereby reducing dose of local anaesthetics.

Aim

To evaluate the safety and efficacy of plain levobupivacaine with levobupivacaine and fentanyl.

Methods

This randomized study was done at a tertiary care centre among 100 patients scheduled for elective lower-segment cesarean section (LSCS). They were randomized into two groups of 50 patients each. Group A patients were given only levobupivacaine. Group B patients were given Levobupivacaine with fentanyl. Onset and duration of sensory and motor blocks, adverse effects were compared between two groups.

Results

Most of the patients were 26- 30 years old. Onset of sensory and motor blocks were quick in group B patients. Duration of sensory and motor blocks was more in group B patients. Postoperative analgesia was more significant in group B patients. 64% of patients don't have any adverse effects.

Conclusion

We found that both regimens are effective in providing surgical anaesthesia but combination of

levobupivacaine and fentanyl provided an advantage

of rapid onset of blocks and prolonged duration of sensory block and postoperative analgesia

Keywords

Cesarean section, Fentanyl, Intrathecal, Levobupivacaine, Spinal anaesthesia.

INTRODUCTION

Spinal anaesthesia is a commonest technique for used for lower abdominal surgeries, especially cesarean section. Advantages include low cost, effective analgesia, muscle relaxation, unmatchable reliability, and improved postoperative analgesia. An ideal anaesthetic agent used for surgeries under spinal anaesthesia shown to reduce he incidence of anaesthesia-related complications and allow for early patient discharge.¹ Levobupivacaine is a pure S(-)enantiomer of bupivacaine and alongactinglocalanaesthetic that belongs to amide group, which produces differential neuraxial block. It has early onset of action and prolonged duration of sensory block with lower cardiac toxicity compared to bupivacaine.² One study reported extended duration of levobupivacaine analgesia of when given intrathecally.³It was commonly used in varioussurgeries after the development of low dose spinal anaesthesia technique.⁴⁻⁵Adding adjuvants improve the characteristics of block. Intrathecal opioids improve sensory block without enhancing motor and sympathetic blocks.⁶⁻⁷Fentanyl is an opioid with rapid onset of action. It has strong plasma protein binding capacityand potentiates afferent sensory blockade, thereby reducing dose of local anaesthetics.⁸⁻⁹It wasshown to increase the duration of post-operative analgesia when administered with bupivacaine intrathecally for cesarean section.¹⁰Many previous studiescompared plain levobupivacaine with fentanyl as an adjuvant given intrathecally.¹¹⁻¹³But the conclusions are insufficient. Hence the current study was taken up.

AIM

To evaluate the safety and efficacy of plain levobupivacaine with levobupivacaine and fentanyl.

OBJECTIVES

Objectivesare to compare onset and duration of sensory and motor blocks, postoperative analgesia, hemodynamic parameters and adverse effects.

MATERIALS AND METHODS

Study site: Tertiary care center named NRI Institute of Medical Sciences, Chinakakani, Andhra Pradesh, India Type of study and duration: This interventional, randomized study was conducted for 6 months from March 2022 to August 2022 in the department of Anaesthesiaon 100 patients scheduled for lower segment cesarean section (LSCS).

INCLUSION CRITERIA

- Pregnant women aged 20-35 yearsscheduled for elective LSCS.
- > Patients who belonged to ASA status II.
- > Patients who provided informed consent

EXCLUSION CRITERIA

- Patients with coagulation disorders
- Patients with septicaemia
- > Patients with previous spinal surgeries.
- > Patients with morbid obesity
- > Patients with neurological disorders.
- Patients undergoing emergency cesarean section
- Patients with bad obstetric history

METHODOLOGY

Group Apatients received 0.5% isobaric

levobupivacaine(2ml) in the dose of 10 mg along with 0.5 ml of normal saline and group B patients received 2 ml of 0.5% isobaric levobupivacaine in the dose of 10 mg with 0.5 ml of fentanyl that contains 25 μ g intrathecally. Total volume of medications was 2.5ml in each group.


Pre anaethestic check-up was done before surgery. On the day of surgery, patients were shifted to the operation theatre after givingglycopyrrolate 1 hour before surgery. Multipara monitor was attached and continuous monitoring was started. Spinal anaesthesia was given in L3 and L4 space by midline approach in lateral decubitus position under aseptic conditions. On free flow of cerebrospinal fluid, study drug was injected intrathecally. Study drug was prepared in similar syringes and volume was kept constant. The study is single blinded in which the patient doesn't know which drug they are receiving or which group they belong to. Sensory block was measured by the loss of sensation to pin prick in midline every 2 min for 1st 10 min and then at an interval of 5 min.

Motor block was assessed by using modified Bromage scale¹⁴every 2 min up to 20 min and then at an interval of 10 min till the completion of surgery.

PARAMETERS ASSESSED

- Mean age
- Onset of sensory block
- Onset of motor block
- Duration of sensory block
- Duration of motor block
- Visual analogue scale for assessing post operative pain
- Adverse effects

The minimum VAS score was 0 and the maximum was 10. A score of 10 denotes unbearable pain. VAS score was assessed as per the following: Image 1 shows VAS score¹⁵



STATISTICAL ANALYSIS

Students T test was used to compare numerical parameters between two groups. Chi square test was used to compare categorical parameters between two groups. P value < 0.05 was considered significant.Epi info software used for data analysis.

ETHICAL CONSIDERATIONS

Informed consent form was taken from every patient who participated in the study. Insitutional committee approval was taken before starting the study.

There is no significant difference in the baseline characteristics in two groups of patients. Hence the comparison is justifiable.

BASELINE	Group A	Group B	P value
variables			
Mean age	26.2±2.3	25.4±3.1	0.14
	years	years	
Duration of	55.2±4.1	56.1±4.9	0.32
surgery	min	min	

Table 1: Baseline characteristics of study patients in both groups

Characteristics of Sensory Block

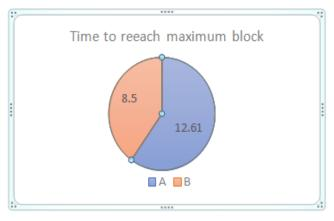
Onset of sensory block was quick in group B patients compared to group A patients. Total duration of sensory block is also more significantly in group B patients.

Parameters	Group A	Group B	P value
Onset of	7.4±1.3	4.9±3.1	0.001
block(min)			
Duration of	192±12.4	271±13.2	0.001
block	min	min	
Maximum	T8	T6	-
sensory level	dermatom	dermato	
	e	me	

Table 2: Shows characteristics of sensory block

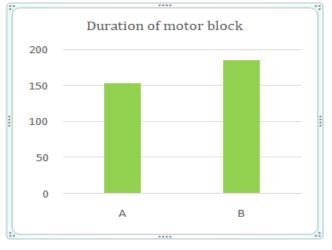
Motor block

Time to reach maximum motor block is more in group A compared to group B significantly(p=0.000).



Graph 1: Time to reach maximum motor block

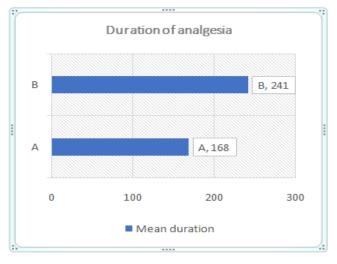
Duration of motor block: It was significantly more in group A compared to group B (P=0.000),



Graph 2: Duration of motor block in each group

Duration of Analgesia

Duration of analgesia was significantly more in group A compared to group B (p=0.000).



Graph 3: Duration of analgesia in both groups



VAS score	Group A	Group B	P value
Baseline	6.5±2.3	6.4±3.1	0.85
60 min after surgery	4.2±2.3	3.8±1.2	0.0001
120 min after surgery	3.2±2.0	2.5±0.9	0.0001

VAS score: There is a significant difference in VAS score at 120 min. It was less in group B patients.

Table 3: shows VAS score in both groups

Adverse Effects

64% of the patients do not have any adverse effects. The most common adverse effect seen was nausea/vomiting in both groups of patients, followed by headache.

Adverse effects	Group A	Group B
Nausea and vomiting	14%	10%
Hypotension	4%	10%
Sedation	6%	8%
Headache	8%	12%
Total	32%	40%

Table 4: Adverse effects in both groups

DISCUSSION

The study included 100 patients scheduled for elective cesarean section. Group A patients received levobupivacaine alone and group B patients received levobupivacaine with fentanyl.

There is no significant difference in the mean age, ASA grade and duration of surgery between two groups. Onset of sensory and motor blocks were quick in Group B. Duration of sensory and motor blocks and duration of analgesia were more in group B patients. VAS score was less in group B patients significantly. Most common adverse effect is nausea and vomiting. **Girgin** *et al.*,¹⁶ used plain levobupivacaine vs plain levobupivacaine with fentanyl and found that maximum sensory level was T7 and T6 dermatomes respectively. It was T8 and T6 in our study.

Cuvas *et al.*¹⁷ did a study on fentanyl added to levobupivacaine and compared it with plain levobupivacaine. There is no significant difference in

the time to onset of sensory and motor blocks in both groups, in contrast to our study. Duration of motor block was less in combination group, in contrast to current study findings. present study.

Akan *et al.*¹⁸ did a study on 10mg of plain levobupivacaine and compared it with 7.5 mg levobupivacaine along with fentanyl and levobupivacaine with sufentanil given intrathecally in patients scheduled for transurethral resection of the prostate and reported that combination provides quick onset of sensory block, along with prolonged analgesia, similar to our study, But duration of motor block was less in combination group, in contrast to our study.

Ozyilkan *et al.*¹⁹ did a study on comparison on compared 2.2 ml of levobupivacaine with fentanyl or sufentanil as adjuvant for spinal anaesthesia for patients scheduled for LSCS. Onset of sensory and motor block was achieved quick in fentanyl and sufentanil groups of patients. Duration of sensory and motor block was more in combination group patients, compared to plain group patients, similar to our study. **Lee et al**²⁰ found that there is no significiant difference in heart rate and blood pressure between plain

The strength of this study was we provided effective anaesthetic option to patients scheduled for LSCS. The main limitation is the small sample size.

levobupivacaine and its combination,

CONCLUSION

We tested the efficacy of levobupivacaine alone with levobupivacaine and fentanyl in patients scheduled for elective LSCS.We found that both regimens are effective in providing surgical anaesthesia but combination of levobupivacaine and fentanyl provided an advantage of rapid onset of blocks and prolonged duration of sensory block and postoperative analgesia

REFERENCES

- Redmond M, Florence B, Glass PS. Effective analgesic modalities for ambulatory patients. *Anesthesiol Clin North America*. 2003; 21:329–46. [PubMed] [Google Scholar]
- Foster RH, Markham A. Levobupivacaine: A review of its pharmacology and use as a local anaesthetic. *Drugs*. 2000; 59:551–79. [PubMed] [Google Scholar]
- D'Souza, A. D., Saldanha, N. M., Monteiro, A. D. & H, H. (2014) Comparison of Intrathecal Hyperbaric 0.5% Bupivacaine, Isobaric 0.5% Levobupivacaine and Isobaric 0.75% Ropivacaine for Lower Abdominal Surgeries. International Journal of Health Sciences and Research (IJHSR), 4 (1), 22-29.
- Girgin NK, Gurbet A, Turker G, Bulut T, Demir S, Kilic N, et al. The combination of low-dose levobupivacaine and fentanyl for spinal anaesthesia in ambulatory inguinal herniorrhaphy. *J Int Med Res.* 2008; 36:1287– 92. [PubMed] [Google Scholar]
- Onur O, Sibel AM, Mustafa A, Mehmet Y. Comparison of the effects of intrathecal different dosage of levobupivacaine in elective day-case arthroscopy of the knee. *Middle East J Anaesthesiol.* 2010; 20:703–8. [PubMed] [Google Scholar]
- 6. Wang C, Chakrabarti MK, Whitwam JG. Specific enhancement by fentanyl of the effects of intrathecal bupivacaine on nociceptive afferent but not on sympathetic efferent pathways in

79:766-

dogs. Anesthesiology. 1993;

73. [PubMed] [Google Scholar]

- Ben-David B, Solomon E, Levin H, Admoni H, Goldik Z. Intrathecal fentanyl with small-dose dilute bupivacaine: Better anesthesia without prolonging recovery. *Anesth Analg.* 1997; 85:560–5. [PubMed] [Google Scholar]
- Janicki PK, Parris WE. Clinical pharmacology of opioids. In: Smith HS, editor. *Drugs for Pain*. Philadelphia: Hanley and Belfus; 2003. pp. 97–118. [Google Scholar]
- Goel S, Bhardwaj N, Grover VK. Intrathecal fentanyl added to intrathecal bupivacaine for day case surgery: A randomized study. *Eur J Anaesthesiol.* 2003; 20:294–7. [PubMed] [Google Scholar]
- Janicki PK, Parris WE. Clinical pharmacology of opioids. In: Smith HS, editor. *Drugs for Pain*. Philadelphia: Hanley and Belfus; 2003. pp. 97–118. [Google Scholar]
- 11. Cuvas O, Basar H, Yeygel A, Turkyilmaz E, Sunay MM. Spinal anesthesia for transurethral resection operations: Levobupivacaine with or without fentanyl. *Middle East J Anaesthesiol.* 2010; 20:547– 52. [PubMed] [Google Scholar]
- 12. Akan B, Yagan O, Bilal B, Erdem D, Gogus N. Comparison of levobupivacaine alone and in combination with fentanyl and sufentanil in patients undergoing transurethral resection of the prostate. *J Res Med Sci.* 2013; 18:378–82. [PMC free article] [PubMed] [Google Scholar]
- 13. Krobot R, Bacak I, Premuzic J. Levobupivacainefentanyl spinal anaesthesia for transurethral

urologic surgery. *Eur J Anaesthesiol*. 2005; 22:899–903. [PubMed] [Google Scholar]

- 14. Craig, D., Carli, F. Bromage motor blockade score

 a score that has lasted more than a lifetime. Can
 J Anesth/J Can Anesth 65, 837–838 (2018).
 https://doi.org/10.1007/s12630-018-1101-7
- Alhareky, Muhanad & Alhumaid, et al. Effect of a Vibration System on Pain Reduction during Injection of Dental Anesthesia in Children: A Randomized Clinical Trial. International Journal of Dentistry. 2021. 1-8. 10.1155/2021/8896408.
- 16. Girgin NK, Gurbet A, Turker G, Bulut T, Demir S, Kilic N, et al. The combination of low-dose levobupivacaine and fentanyl for spinal anaesthesia in ambulatory inguinal herniorrhaphy. *J Int Med Res.* 2008; 36:1287– 92. [PubMed] [Google Scholar]
- Cuvas O, Basar H, Yeygel A, Turkyilmaz E, Sunay MM. Spinal anesthesia for transurethral resection operations: Levobupivacaine with or without fentanyl. *Middle East J Anaesthesiol.* 2010;20:547–52. [PubMed] [Google Scholar]
- 18. Akan B, Yagan O, Bilal B, Erdem D, Gogus N. Comparison of levobupivacaine alone and in combination with fentanyl and sufentanil in patients undergoing transurethral resection of the prostate. *J Res Med Sci.* 2013; 18:378–82. [PMC free article] [PubMed] [Google Scholar]
- Ozyilkan NB, Kocum A, Sener M, Caliskan E, Tarim E, Ergenoglu P, et al. Comparison of intrathecal levobupivacaine combined with sufentanil, fentanyl or placebo for elective caesarian section: A Prospective, Randomized, Double-Blind, Controlled Study. *Curr Ther Res*

```
Dr. Pasupuleti Vinusha, et al. International Journal of Medical Science and Applied Research (IJMSAR)
Clin Exp. 2013; 75:64–70. [PMC free
```

article] [PubMed] [Google Scholar]

20. Lee YY, Muchhal K, Chan CK, Cheung AS.
Levobupivacaine and fentanyl for spinal anaesthesia: A randomized trial. *Eur J Anaesthesiol.* 2005; 22:899–

903. [PubMed] [Google Scholar]